Effect of Adding Lime and Volcanic Scoria on the Performance of Recycled Concrete Aggregates

Aref M. al-Swaidani^{1*}, Tamer al-Hajeh²

Faculty of Scientific Research, Arab International University (AIU), Damascus, Syria.
 Faculty of Architectural Engineering, Arab International University (AIU), Damascus, Syria
 ^{*}Corresponding author E-mail:(aydlswaidani@yahoo.fr); (a-swaidani@aiu.edu.sy);

Abstract: In the study, lime and volcanic scoria have been added as cement replacement in an attempt to improve the performance of recycled aggregate concrete. The use of such eco-friendly materials could also promote a further greening practice in the concrete industry. The concrete performance was evaluated in terms of mechanical properties and concrete permeability. Mechanical properties investigated include compressive strength and modulus of elasticity of concrete. Water permeability, chloride penetrability have particularly been studied to evaluate the permeability properties. The results revealed that the use of such materials could produce greater compressive and modulus of elasticity than those of the recycled aggregate concrete alone. Further, the results showed that permeability properties of recycled aggregate concrete have significantly been improved with addition of these additions. Basaltic aggregates were used for comparison and SEM analysis was employed as well.

Keywords: recycled concrete aggregates; permeability; green concrete; lime; volcanic scoria; Durability.

1. Introduction

Many of towns have totally or partially been destroyed after five years of conflict in Syria. According to a report released by UN Economic and Social Council for Western Asia (ESCWA) in 2013, more than 1.2 million homes have been damaged or destroyed [1]. Among cities that suffered from building destruction due to the ongoing events, Aleppo was ranked the first with more than a half million of totally or partially destroyed buildings, followed by Damascus countryside which half of its houses were also destroyed. However, the current real figure of the destroyed buildings could be significantly over that reported by ESCWA [1].

The resulting rubble could produce tremendous discarded concrete. Hence, the recycled concrete aggregates (RCA) are expected to be inevitable building materials during the post-war rebuilding in the country.

Compared to natural aggregate, RCA, however, has a higher tendency of water absorption due to the attached old cement mortar, resulting in a decline of strength and durability of recycled aggregate concrete (RAC) and limits its wider application. To overcome the weakness of RCA, much work has been carried out on improvement of RCA quality [2]. This paper attempts to investigate the influence of adding lime and volcanic scoria on compressive strength and modulus of elasticity of RAC. Permeability properties of RAC such as water permeability and chloride penetrability have also been investigated. Some petrographic, chemical and physical properties have been reported, as well.

The importance of the study can be summarized in the following points:

(1) Begin preparations for the huge rebuilding work in Syria after the war comes to its end.

(2) Recycling concrete wastes is considered an inevitable approach in the country.

(3) The replacement of Portland cement by lime and volcanic scoria could significantly minimize the quantity of CO_2 released and the energy consumed [3, 4]. Furthermore, the addition of lime and volcanic has been found to improve the properties of RAC [5-10].

(4) The study is not limited to the country, but it can also be applied to all areas containing similar materials.

2. Materials and Methods 2.1. Materials

Obtaining concrete wastes from the completely or partially demolished homes has always been a logistic problem in the country. Therefore, coarse RCAs have been produced by crushing old concrete cubes (C25/30) used for compressive strength test. Fine recycled concrete aggregate was not considered for recycled aggregate concrete production because its application in structural concrete is generally not recommended [11, 12]. Fig. 1 shows a macrograph of a coarse RCA particle produced from crushing old concrete cubes, accompanied by a SEM analysis.

The additions used are limestone which was quarried from Hama governance, about 200 km north of Damascus, and ii) volcanic scoria which was collected from Tel Shihan' quarry, about 70 km southeast of Damascus. SEM and EDX analysis of the limestone powder and volcanic scoria are presented in Fig. 2. The chemical analysis of limestone and volcanic scoria used in the study is summarized in Table 1. This analysis was carried out by means of wet chemical analysis specified in EN 196-2 (1989). The total organic carbon (TOC) and clay contents of limestone have been determined in accordance with EN 13639 and EN 933-9, respectively.


Crushed Basaltic aggregates extracted from As-Swaida'a region, about 100km southeast of Damascus, has also been used for comparison. The chemical analysis of the aggregates used in the study is listed in Table1. This analysis has been carried out by means of X-Ray fluorescence.

The cement used in the experiments was obtained from Adra Cement Plant, Damascus, Syria. Chemical analysis of cement is shown in Table 1. Limestone and volcanic scoria have separately been ground to $4200\pm100 \text{ cm}^2/\text{g}$. Blaine fineness, while the clinker and gypsum were interground into $3600\pm50 \text{ cm}^2/\text{g}$.

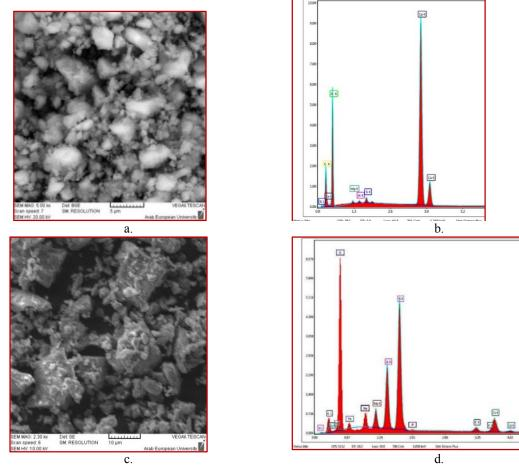
Four binder samples were prepared; one plain Portland cement CEM I (control) (EN 197-1), two binary binders with one replacement levels of 10% limestone filler or 25% volcanic scoria (EN 197-1) and one ternary binder containing both limestone filler and volcanic scoria with replacement levels of 10% and 25%, respectively. All replacements were made by mass of cement.

Five concrete mixes were prepared. The first mix was prepared using basaltic aggregate. The second mix was prepared using 100% coarse RCA and fine dolomitic aggregate with CEM I added, whereas the third to the fifth mixes were prepared using 100% coarse RCA and fine dolomitic aggregate with addition of 10% LF, 25% VS and 10% LF + 25% VS as cement replacement, respectively. The grading of aggregate mixtures was kept nearly close to fuller's curve ($D_{max}=25$ mm) for all concrete mixes. Some physical properties and grading of the aggregates are illustrated in Table 2 and Fig. 3, respectively. Their quantities in 1m³ concrete mix based on oven-dry condition are summarized in Table 3. All concrete mixes were designed to have a water-binder ratio of 0.6 which is a customary value in the local concrete plants. All concretes were designated as shown in Table 3.

Nine concrete cubes (150 mm) and three concrete prisms ($150 \times 150 \times 450$ mm) were cast for each of mixture type and curing age for the determination of compressive strength and modulus of elasticity, respectively. Further, three concrete cubes (150 mm) were cast for each of mixture type and curing age for the determination of water permeability. Three concrete cylinders (100 mm×200 mm) for each of mixture type and curing age were cast for evaluating the concrete penetrability of chloride ions. One slice of 100 mm in diameter and 50 mm in thickness was cut from the middle portion of each concrete cylinder specimens for using in the chloride penetrability test.



a. b. **Fig. 1.** a) Photograph of a coarse recycled aggregate particle; b) SEM of the particle: the old mortar and aggregate on both sides of the interfacial transition zone (ITZ) are shown.



c. d. Fig. 2. SEM and EDX of the investigated additives. a) and b) lime; c and d) volcanic scoria

Chemical composition (by	Materials					
mass, %)	Recycled concrete		Basalt	Volcanic scoria	Lime	Cement
	aggregate		aggregate			
SiO ₂	1.13		45.76	44.91	1.57	20.13
Al_2O_3	0.63		16.87	16.98	0.69	5.14
Fe_2O_3	0.24		14.39	8.64	0.33	3.20
CaO	33.05		8.93	9.39	54.37	62.65
MgO	19.81		6.61	8.87	0.43	2.33
Na ₂ O	0.1		2.64	2.76	0.02	0.71
K ₂ O	0.2		1.05	1.75	0.01	0.24
TiO ₂	0.1		2.53	0.9	0.07	0.15
Cl	0.02		0.01		0.01	0.05
SO ₃	0.02		-	0.01	0.01	2.35
Loss on ignition	44.59		1.1	0.36	42.22	2.39
Insoluble residue	0.1			5.01	-	0.69
Pozzolan activity index (%) (ASTM C618)			79 (at 7 days)			
				90 (at 28 days)		

Table 1. Chemical composition of the materials used in the concrete mixes.

Characteristic	Fine	Recycled co	Recycled concrete aggregates		Basaltic aggregates	
	dolomitic	Medium	Large size	Fine	Medium	Large
	aggregate	size			size	size
Specific gravity	2.7	2.39	2.43	2.73	2.78	2.79
Absorption (%)	1.5	4.79	5.14	1.54	1.34	1.34
Sand equivalent (%) (ASTM D 2419)	76			87		
Los Angeles (%) (ASTM C 33)			33.9			17.3
Na ₂ SO ₄ soundness (%) (ASTM C 88)			1.9			0.41

Table 2. Some characteristics of the different aggregates used in the experiments.

2.2. Methods.

The compressive strength development has been determined on 150 mm cubic concrete specimens at ages of 2, 7, 28, 90 days, in accordance with ISO 4012. The static modulus of elasticity of concrete was determined in accordance with ASTM C 469. The specimen was instrumented with three strain gauges. The test was carried out on the concrete specimens at the ages of 7, 28 and 90 days. Concrete permeability measured in terms of depth of water penetration [13] has been carried out as per the standard EN 12390-8 after 7, 28 and 90 days curing. The rapid chloride penetrability test (RCPT) has been conducted in accordance with ASTM C 1202. The set-up of RCPT is illustrated in Fig. 4. The total charge passed through the sample, in coulombs, is determined by calculating the area under the current–time plot during the 6-h test period. Three cylinder specimens of each concrete mix were tested after 7, 28 and 90 days curing.

Table 3. Ingredients of the prepared concrete mixes.

Concrete mix	Fine aggregates (kg)	Medium-size aggregates (kg)	Large size aggregates (kg)	PC (kg)	LF (kg)	VS (kg)	Water (kg)	Total weigh t (kg)
BBC	718	220	879	350	0	0	210	2377
Plain RAC	676	284	705	350	0	0	210	2225
RAC-LF	674	282	702	315	35	0	210	2218
RAC-VS	673	282	701	262.5	0	87.5	210	2216
RAC-LF-VS	671	281	699	227.5	35	87.5	210	2211

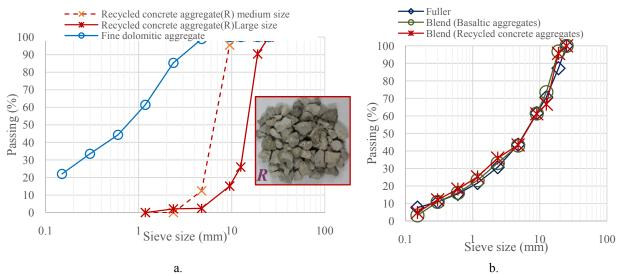


Fig. 3. particle size distributions of the investigated RCA (left) and fuller curve with the blends (right)

3. RESULTS AND DISCUSSION

3.1. Properties of RCA and the additives.

As seen from Table 2, the water absorption (%), Los Angeles value (%) and Na_2SO_4 soundness (%) of coarse RCA were 5%, 33.9% and 1.9%, respectively. These expected results for coarse RCA can mainly be attributed to the residue of mortar adhering to the original aggregate [14]. The coarse RCA are less hard and resistant to freezing than natural aggregates (i.e. basaltic aggregates), but values of Los-Angeles (33.9% on average) and soundness (1.9% on average) remain acceptable with regards to the allowable 45% & 12% limits usually required, respectively (ASTM C33).

On the other hand, the chemical composition of limestone powder has been found to be 55% CaO (CaCO₃ ratio is about 97%) with a loss on ignition value of 43%. The total organic content (TOC) and clay content of the studied limestone has been determined as 0.36% & 0.56%, respectively. According to EN 197-1 standard, the CaCO₃ ratio of limestone employed in the production of blended cement should be at least 75%, and the clay content of limestone should not exceed 1.2%. Based on the analysis results, the studied limestone can be used as ingredient in cement production.

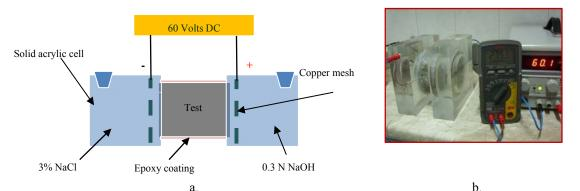


Fig. 4. a) & b) Schematic representation (left) and view of experimental setup of rapid chloride penetration test (right).

In addition, volcanic scoria satisfied the standards requirements for such a material by having a combined SiO₂, Al_2O_3 and Fe_2O_3 of more than 70%, a SO₃ content of less than 4% and a loss on ignition of less than 10% (ASTM C618:2001). SiO_{2reactive} content is more than 25%, as well (EN 197-1). Furthermore, volcanic scoria has a strength activity index with Portland cement (PC) higher than the values specified in ASTM C618 (2001).

3.2. Compressive and splitting strength of concretes

The development of the compressive strength with age of basaltic-based concrete (BBC) and recycled aggregate concrete (RAC) with and without additions is illustrated in Fig. 5. As expected, the compressive strengths of concrete increased with curing time, but with a different rate of strength gain. In general, there is a 16% decrease in 28 days-compressive strength of plain RAC as compared to BBC. This observation is similar to that reported in the literature [15-18] and departs from that of other researchers [19-21] who observed that the decrease in strength ranged from 25 to 45%. The insignificant decrease could be attributed to the use of crushed concrete cubes free from impurities or unwanted substances.

The relatively lower compressive strengths of plain RAC, as illustrated in Fig. 5, could be explained by the heterogeneity and porosity of recycled concrete aggregates. These properties have a negative influence on RAC quality due to the following: (i) the increased concrete porosity which could mainly be attributed to the residue of mortar adhering to the original aggregate (ii) the weak aggregate-matrix interfacial bond [22-24] and (iii) the fissures which might be formed in recycled aggregates during processing thereby rendering the recycled aggregate having weaker structure [25]. This explanation has been confirmed by SEM analysis of the recycled aggregate used in the experiments, as shown in Fig. 1.

By contrast, the addition of supplementary cementing materials (SEMs) enhanced the compressive strengths to reach values equal or even bigger than those of RAC. This could be explained by the more compacted interfacial transition zone (ITZ) when using fine additives, thereby the bond between the hydrated blended cement and aggregate becomes stronger.

Contrary to expectation, the positive influence of adding volcanic scoria might be clearly observed only after 7 days curing, as shown in Fig. 5. This could be attributed to the relatively high fineness of natural pozzolan (i.e. 4200 cm^2/g) which increases their surface area, resulting in higher activity [26].

3.3. Modulus of elasticity

Fig.6 shows the secant modulus of elasticity at three different curing times (x-axis) for the concretes tested. The development of static modulus of elasticity of RAC without and with additions has almost the same trend as in case of compressive strength as shown in Fig. 6. The highest modulus of elasticity was found for control mix which was 25.0 GPa after 28 days curing and it was higher than that of RAC by about 19%. The decrease in modulus of elasticity of RAC could mainly be due to the significant quantity of cement mortar attached to RA which makes the concrete more porous and less stiff [27-29]. Such a reduction was also reported by other researchers [29-31].

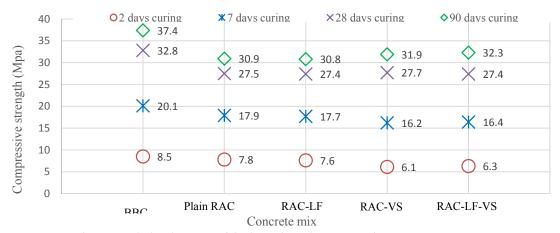
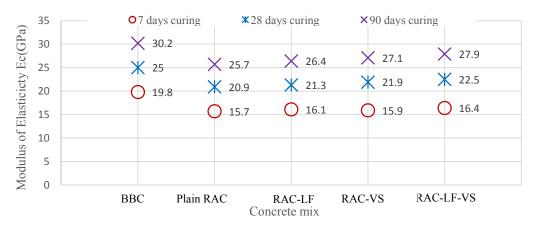


Fig. 5. Compressive strength development of the investigated concrete mixes.





The addition of lime and volcanic scoria increased the modulus of elasticity of concrete. The corresponding increase of the 7 days-cured concrete was 10%, 15% and 20% for the concrete mixes prepared with LF, VS and LF+VS, respectively. This could be attributed to the more compacted concretes when adding fine and pozzolanic additives [3,4].

The relationship between the compressive strength and the modulus of elasticity was established, as shown in Fig. 12. The equations suggested by ACI 318 and Dillman [32] for the modulus of elasticity in terms of compressive strength are also shown. It is clear that the ACI equation slightly overestimates while the Dillman equation [32] underestimates the modulus of elasticity of concrete prepared with recycled aggregates.

3.4. Water permeability of concrete

Fig. 8 shows the water penetration depth test results for BBC and RAC without and with additions. As expected, plain RAC was more permeable than BBC and RAC with additives. For instance, 28 days-cured RAC had a water penetration depth 81 mm, showing an increase of about 130% compared to the BBC mix. Such an increase, as agreed by Limbachiya et al. [33] and Gholamreza et al.'s work [34] could be due to the presence of adhered mortar on RCA in the mixture. This adhered mortar which is characterized by its higher porosity and its higher water absorption served as potential conduit for water transport [35]. The higher permeability of RAC indicated a reduction in durability when it is used.

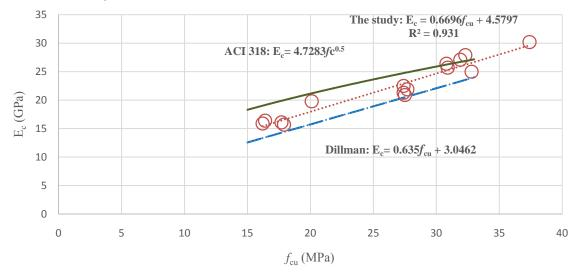


Fig. 7. Relationship between the cubic compressive strength and the modulus of elasticity of the studied concrete mixes.

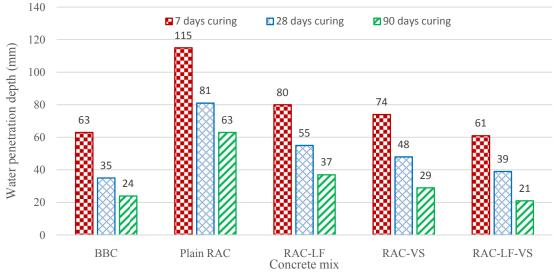


Fig. 8. Water penetration depths of the examined concretes with curing age.

Plain RAC specimens were found to be permeable even after 90 days curing. However, as shown in Fig. 8, Adding SCMs has significantly reduced the penetration depths even after shorter curing times. The reason for the reduced permeability of RAC-VS and RAC-LF-VS is believed to be due to the following: i) the pozzolanic reaction which might occurred between $SiO_{2reactive}$ from volcanic scoria and calcium hydroxide, $Ca(OH)_2$ released during cement hydration. This reaction produces additional C-S-H gel which fills up the micropores in ITZ, thus leading to higher resistance to water penetration; ii) the filling effect of the additives which might block the micropores and fissures especially at ITZs.

3.5. Rapid Chloride Penetrability Test (RCPT).

Fig.9. The total charge passed for plain RAC, as illustrated in Fig. 9, was always greater than those for BBC by about 91%, 63%, and 85% after 7, 28 and 90 curing days, respectively. The high level of charge passage (4000 coulombs) in RAC may be attributed to the porosity of recycled concrete aggregates. Unlike natural aggregate, the (RCA) itself imposes the higher porosity arising from the mortar debris on the surface of the (RCA) particles, which could substantially enhance the ionic mobility [9]. However, the concretes containing both limestone filler and volcanic scoria showed the best performance among all the specimens. The improvement in resistance to chloride penetration could be due to the relatively high compacted structure in these specially in ITZs and their reduced electrical conductivity. This result is in good agreement with the findings in the literature [7,36,37].

The addition of volcanic scoria alone also significantly decrease the chloride ion penetration. The formation of more hydration products as volcanic scoria hydrated might block the ingress path of chloride ions, thus enhancing the resistance to chloride penetration [3].

Furthermore, the results obtained clearly indicate that the water permeability data cannot effectively be used to predict the concrete resistance to the chloride-ion penetration and vice-versa, especially when limestone filler is used in concrete. Although the limestone filler basically acts as a filler, its use in the plain RAC did not significantly decrease the concrete chloride ion permeability, as shown in Fig. 9. This may be related to the higher level of OH⁻ ions present in the pore fluid of the concrete made with limestone powder [38]. These ions act as a supporting electrolyte because of its higher ionic conductivity than other ions present in pore fluid (K^+ , Na⁺ and Ca²⁺) [38].

Finally, it is worthwhile to mention that the results obtained were confirmed by SEM analysis as shown in Fig.10. It was clearly noted from Fig.10.a, the presence of microcracks and the lack of compactness in the plain RAC specimen. On the other hand, more compacted microstructures particularly at ITZs were observed in the RAC containing SCMs as clearly seen in Fig.10.b. No apparent fissures were detected.

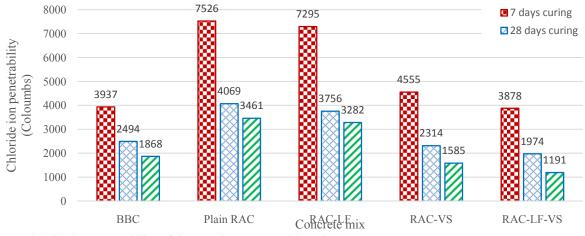


Fig. 9. Chloride ion penetrability of the tested concretes with curing age

This compacted microstructure may be attributed to the following: i) the filler effect of additives. This effect is likely because both limestone filler and ground volcanic scoria were finer than the Portland cement, so they could fill the micro pores in the ITZs around aggregates; ii) despite that limestone filler has no pozzolanic property, its fine

particles could contribute to form new hydration products, like carboaluminate phase, which might fill the microcracks and thus reduce the pore ratio [39]. This carboaluminate phase might be of greater importance particularly in binders containing supplementary cementitious materials of significant contents of aluminates such as volcanic scoria similar to that used in the present investigation [40]; iii) the pozzolanic reaction between the glassy phase in natural pozzolan and the CH released during cement hydration. The continuation of this reaction and the formation of further cementitious products such as C-S-H and C-A-S-H [3] may block the fissures originally present in RCA contributing to make the concrete denser and less permeable to water and chloride ions.

4. CONCLUSIONS

1) RAC has been shown to be weaker and less durable than similar concrete made of natural aggregates. The old cement paste present in recycled concrete aggregate which has higher porosity and might contain microcraks due to the crushing process of old concrete, could be responsible for the worse performance of RAC. However, the lower density of RCA could be an advantage when reduced structural dead load or increased fire resistance is desired.

2) The defects of using RAC can be offset by addition of lime and volcanic scoria which significantly improved the properties of RAC. Adding such SCMs, particularly with relatively high fineness, not only enhanced the durability properties of RAC but also maintained or even improved the mechanical strengths despite their high content. However, adding limestone powder alone could not be recommended in chloride-bearing environments.

3) The reuse of demolished concrete structures can potentially reduce coarse aggregate costs, resulting in reduced CO_2 emissions associated with aggregate transportation, and reduced construction debris placed in landfills. Further, use of binders containing SCMs can lead to an efficient use of natural resources, saving energy consumption and reduction in gaseous emissions. So, use of recycled concrete aggregates with SCMs could be considered an ecological and economic approach in the post-war reconstruction in the country.




Fig. 10. Scanning Electronic Micrographs of ITZ of plain RAC, and RLC-LF-VS after 7 days curing. a) SEM of plain RAC; b) SEM of RLC-LF-VS.

4) Although the studied crushed old concrete cubes could be a potential option for making concrete, using recycled concrete aggregate obtained from demolished homes needs to be further investigated in order to gain the required confidence in its performance. This need could be due to the wide variation in the properties of recycled concrete aggregates.

5. References

[1] ESCWA (2013). United Nations Economic and Social Council for Western Asia. Humanitarian Bulletin Syria, OCHA, issue 22/19 march-8 April.

[2] J. Li, H. Xiao, Y. Zhou (2009), Influence of coating recycled aggregate surface with pozzolanic powder on properties of recycled aggregate concrete. Construction and Building Materials, 23: 1287-1291.

[3] AM. al-Swaidani, SD. Aliyan (2015), Effect of adding scoria as cement replacement on durability-related properties. International Journal of Concrete Structures and Materials, 9: 241-254.

[4] AM. al-Swaidani, A. Hammami, A. Saud (2016), Mechanical strength development of binary and ternary blended cement mortars containing natural pozzolans and limestone powder. Tishreen Journal of Engineering Science, accepted paper (in Arabic).

[5] A. Shayan, A. Xu (2003), Performance and properties of structural concrete made with recycled concrete aggregate concrete. ACI Materials Journal, 100: 371-380.

[6] S. Kou, C. Poon, D. Chan (2007), Influence of fly ash as cement replacement on the properties of recycled aggregate concrete. Journal of Materials in Civil Engineering, 19: 709-717.

[7] S. Kou, C. Poon, F. Agrela (2011), Comparisons of natural and recycled aggregate concretes prepared with the addition of different mineral admixtures. Cement & Concrete Composites, 33: 788-795.

[8] H. Dilbas, M. Simsek, O. Cakir (2014), An investigation on mechanical and physical prioperties of recycled aggregate concrete (RAC) with and without silica fume. Construction and Building Materials, 61: 50-59.

[9] JP. Hwang, HB. Shim, S. Lim, KY. Ann (2013), Enhancing the durability properties of concrete containing recycled aggregate by the use of pozzolanic materials. KSCE Journal of Civil Engineering, 17(1): 155-163.

[10] C. Faella, C. Lima, E. Martinelli, M. pepe (2016), Mechanical and durability performance of sustainable structural concretes: An experimental study. Cement and Concrete Composites, 71: 85-96.

[11] M. Malesev, V. Radonjanin, S. Marinkovic (2010), Recycled concrete as aggregate for structural concrete production. Sustainability, 2: 1204-1225.

[12] RILEM recommendation (1994): specifications for concrete with recycled aggregates, Materials and Structures, 27: 557-559.

[13] A. Neville (2011), Properties of concrete.

[14] P. Bellin, G. Habert, M. Thiery, N. Roussel (2014), Cement paste content and water absorption of recycled concrete coarse aggregates. Materials and Structures, 27(9).

[15] K. Rahal (2007), Mechanical properties of concrete with recycled coarse aggregate. Building and Environment, 42: 407-415.

[16] RS. Ravindraraj, M. Steward, D. Greco (2000), Variability of recycled concrete aggregate and its effect on concrete properties-a Case study in Australia. International Workshop on recycled concrete.

[17] KH. Yang, HS. Chung, A. Ashour (2008), Influence of type and replacement level of recycled aggregates on concrete properties. ACI Materials Journal, 105(3): 289-296.

[18] J. Xiao, J. Li, C. Zhang (2005), Mechanical properties of recycled aggregate concrete under uniaxial loading. Cement and Concrete Research, 35: 1187-1194.

[19] T. Yamato, Y. Emoto, M. Soeda (1998), Mechanical properties, drying shrinkage and resistance to freezing and thawing of concrete using recycled aggregate. ACI special publication SP 179-7. Farmington Hills, MI, USA, American Concrete Institute, pp.: 105-121.

[20] A. Kats (2003), Properties of concrete made with recycled aggregate from partially hydrated old concrete. Cement and Concrete Research, 33(5): 703-711.

[21] TC. Hansen (1992), Recycling of demolished concrete and masonry. Taylor and Francis, Oxford shire, p. 316.

[22] L. Butler, JS. West, SL. Tighe (2011), The effect of recycled concrete properties on the bond between RCA concrete and steel reinforcement. Cement and Concrete Research, 41(10): 1037-1049.

[23] V. Tam, X. Gao, C. Tam (2005), Microstructural analysis of recycled aggregate concrete produced from twostage mixing approach. Cement and Concrete Research, 35: 1195-1203.

[24] GC. Lee, HB. Choi (2013), Study on interfacial transition zone properties of recycled aggregate by microhardness test. Construction and Building Materials, 40: 455-460.

[25] FB. Torgal, Y. Ding, S. Miraldo, Z. Abdollahnejad, JA. Labrincha (2012), Are geopolymers more suitable than Portland cement to produce high volume recycled aggregates HPC. Construction and Building Materials, 36: 1048-1052.

[26] AM. al-Swaidani, SD. Aliyan, N. Adarnaly (2016), Mechanical strength development of mortars containing volcanic scoria-based binders with different fineness. Engineering Science and Technology, an International Journal, 19: 970-979.

[27] PK. Mehta, PJ. Monterio (2006), Concrete: microstructure properties and materials.

[28] SB. Huda, MS. Alam (2014), Mechanical behavior of three generations of 100% repeated recycled coarse aggregate concrete. Construction and Building Materials, 65: 574-582.

[29] M. Etxeberria, E. Vazquez, A. Mari, M. Barra (2007), Influence of amount of recycled coarse aggregates and production process on properties of recycled aggregate concrete. Cement and Concrete Research, 37(5): 701-709.
[30] M. Gomes, J. de Brito (2009), Structural concrete with incorporation of coarse recycled concrete and ceramic

aggregates: durability performance. Materials and structures, 42(5): 663-675.

[31] TC. Hansen (1985), Elasticity and drying shrinkage of recycled aggregate concrete. ACI Journal, 82(5): 648-652.

[32] R. Dillman (1998), Concrete with recycled concrete aggregate. Proceedings of international symposium on sustainable construction: use of recycled concrete aggregate, Scotland, pp.:239-253.

[33] MC. Limbachiya, T. Leelawat, RK. Dhir, RK. (2000), Use of recycled concrete aggregate in high strength concrete. Materials and Structures, pp.: 574-580.

[34] FAG. Gholamreza, O. Razaqpur, B. Isgor, A. Abbas, B. Fournier, F. Simon (2009), A novel method for proportioning structural concrete mixes made with recycled concrete aggregate. Concrete International.

[35] J. Yang, Q. Du, Y. Bao (2011), Concrete with recycled concrete aggregate and crushed clay bricks. Construction and Building Materials. 25: 1935-1945.

[36] O. Cakir, O (2014), Experimental analysis of properties of recycled coarse aggregate (RCA) concrete with mineral additives. Construction and Building Materials, 68: 17-25.

[37] V. Corinaldesi, G. Moriconi (2009), Influence of mineral additions on the performance of 100% recycled aggregate concrete. Construction and Building Materials, 23: 2869-2876.

[38] C. Andrade (1993), Calculation of chloride diffusion coefficients in concrete from ionic migration measurements. Cement and Concrete Research, 23(5): 724-742.

[39] K. Tousun, B. Felekoglu, B. Baradan, IA. Altun (2009), Portland limestone cement, Part 1-Preparation of cements. Digest, pp.: 1337-1355.

[40] K. De Weerdt, KO. Kjellsen, E. Sellevold, H. Justnes (2011), Synergy between fly ash and limestone powder in ternary cements. Cement & Concrete Composites, 33: 30-38.